# **ONE COMPANY So Many Options**



Freight Door Systems



Freight Car Enclosures



**IUEC** Installation



Material Handling Systems



Service Parts



Service Parts



......

Service Parts



# RETIRING CAMS

**RETIRING CAMS - CAM POWER UNITS - RETIRING CAM CHAINS** 







# **Table of Contents**



# **Retiring Cams**

# **Retiring Cam Equipment Layouts**

Q Series Layout	3
P Series Layout	
Dumbwaiter Layout	
Retiring Cam Power Units	
Q Series	6
P Series	7
Retiring Cam Power Unit Parts	3
Retiring and Fixed Cams	15



06-10000Q

# **Retiring Cam Assembly - Q Style**


# Where Used

**COURION Freight Doors** 

# **Sub Assemblies**

(For additional details - see pages that follow)

	(i oi aaaiti	erial detaile dee pages that lellew)
Item #	Part #	Part Description
1	06-298001	Retiring Cam Assembly
2	06-520000	Retiring Cam Power Unit - Q Series
3	06-523800	Retiring Cam Chain - Q Style



Handed ○ Yes **●** No

If part is handed, you must specify Right or Left Hand.

# **Features and Notes**

Great design with belt drive for smooth and noiseless operation.

Retiring Cam is handed. CAM Power Unit is not handed.

CAM Power Unit includes Cam Chain.



06-10000p

**Retiring Cam Assembly - P Style** 


# Where Used

**COURION Freight Doors** 

# **Sub Assemblies**

(For additional details - see pages that follow)

(. o. dameria actamo coo pages and conon)		
Item #	# Part #	Part Description
1	06-189801	Retiring Cam Chain - P Style
2	06-199600	Retiring Cam Power Unit - P Series
3	06-298001	Retiring Cam Assembly



Handed

● Yes ○ No

If part is handed, you must specify Right or Left Hand.

# **Features and Notes**

CAM Power Unit and Retiring CAM are both handed.



# 06-10000DW Retiring Cam Assembly - Dumbwaiter

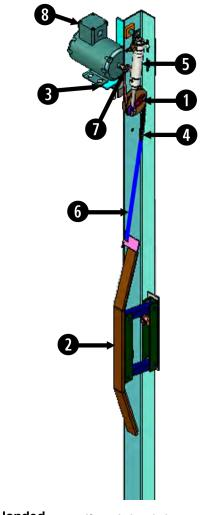
# Where Used

**COURION Dumbwaiter Retiring Cam** 

# **Sub Assemblies**

(For additional details - see pages that follow)

Item #	•	Part Description
1	06-100304	Sheave Assembly
2	06-400200	Dumbwaiter Retiring Cam Assembly
3	06-400300	Retiring Cam Motor Bracket
4	06-400401	Retiring Cam Chain
5	09-801600	Chain Clip Wire
6	90-103000	Retiring Cam Air Check
7	90-819500	Chain - #35 Roller
8	90-872700	8-Tooth Sprocket
9	90-958600	Motor - 12oz



Handed 

If part is handed, you must specify Right or Left Hand.

# **Features and Notes**

Include mounting hardware kits 94-000010 and 94-000040.



06-520000

**Retiring Cam Power Unit - Q Series** 

# Where Used

COURION Q Series Retiring Cam

# **Sub Assemblies**

Item #	,	nal details - see pages that follow)  Part Description
1	06-523100	Cam Machined Sheave
2	06-523200	Pivot Pin
3	06-523500	Link Arm
4	06-523800	Retiring Cam Chain - Q Style
5	06-525000	Retiring Cam Power Unit Cover
6	90-820900	Connecting Link - Straight #41
7	90-852400	Motor - 16 oz
8	90-871080	V Belt
9	90-871175	Sheave
10	94-000715Q	Q Retiring Cam Power Unit Hardware Kit



Handed O Yes ● No

If part is handed, you must specify Right or Left Hand.

# **Features and Notes**

Includes Retiring Cam Pick Up Chain (Part #: 06 -523800) and Q Retiring Cam Power Unit Hardware Kit #94-000715Q

If adding to a P Style Car Gate, need to include Mounting Hardware 94-000716Q - P Series Car Gate - Single Section or 94-000717Q - P Series Car Gate -Two Section



06-199600

Retiring Cam Power Unit - P Series

# Where Used

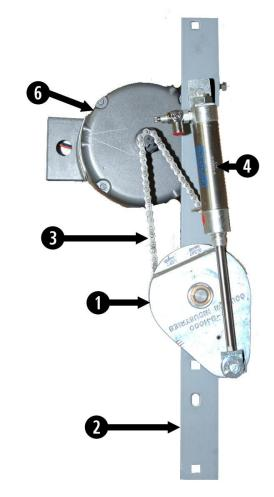
COURION P Series Retiring Cam

Retiring Cam Power Unit without Motor (Part #: 06-199603)

# **Sub Assemblies**

(For additional details - see pages that follow)

Item #	Part #	Part Description
1	06-111000	Cam Sheave Assembly
2	06-150301	Cam Power Unit Angle
3	06-189801	Retiring Cam Chain - P Style
4	90-103000	Retiring Cam Air Check
5	90-169203	Master Link
6	90-852400	Motor - 16 oz



Handed

● Yes ○ No

If part is handed, you must specify Right or Left Hand.

# **Features and Notes**

Includes Mounting Hardware Kit 94-000010.

#### **Crank Arm** 06-100303

Where Used

**COURION Dumbwaiter Retiring Cam** 

**Features and Notes** 



Handed O Yes ● No

#### **Cam Sheave Assembly** 06-111000

# Where Used

COURION P Series Retiring Cam Power Unit

# **Features and Notes**

Include: (1) External Snap Ring (90-970300), (1) 3/16" x 1-1/4" Roll Pin, (1) 1/8" x 1" Cotter Pin, and (1) 1/2" SAE Flat Washer.



Handed O Yes 

No

#### **Chain Guard Cover** 06-139904

# Where Used

COURION P Series Retiring Cam Power Unit

# **Features and Notes**

Included with Retiring Cam Power Unit (Part # 06-199601)



Handed O Yes 

No

#### **Cam Power Unit Angle** 06-150301

# Where Used

COURION P Series Retiring Cam Power Unit

# **Features and Notes**

Includes pivot for Retiring Cam Sheave and Air Check.



Handed **③** Yes **○** No

# 06-150304 **Retiring Cam Power Angle with** Cover

Where Used

COURION P Series Retiring Cam Power Unit

**Features and Notes** 



### **Retiring Cam Chain - P Style** 06-189801

Where Used

COURION P Series Retiring Cam Power Unit

### **Features and Notes**

23-5/8" #35 Roller Chain Loop with #35 M-1 Link, and 84-3/8" #35 Roller Chain extension to Retiring Cam



#### **Retiring Cam Motor Bracket** 06-400300

Where Used

COURION P Series Retiring Cam Power Unit

# **Features and Notes**

Include (3) 5/16-18 x 3/4" Carriage Bolts, (3) 5/16 Internal Tooth Washers, and (3) 5/16 -18 Hex Nuts.




#### **Cam Machined Sheave** 06-523100

# Where Used

COURION Q Series Retiring Cam Power Unit

# **Features and Notes**

Include: (1) 3/4" Nyliner Flange Bearing (90-871040), (2) .010 x 3/4" Shim Washers, (1) 3/4" Grip Ring (90-871060), and (1) 1/16 x 3/4" Nylon Washer (90-871000).



06-523200 **Pivot Pin** 

Where Used

COURION Q Series Retiring Cam Power Unit

**Features and Notes** 

Include: 5/16" Snap Ring (Part #: 90-871020)



Handed O Yes ● No

Link Arm 06-523500

Where Used

COURION Q Series Retiring Cam Power Unit

**Features and Notes** 

Include: (1) 5/16" Snap Ring (Part #: 90-871020), (1) #41 Straight Link (Part #: 90 -820900), (1) 1/2" SAE flat washer, (1) 3/16" x 1-1/4" Roll Pin, and (1) 1/8" x 1" Cotter Pin.



Handed O Yes ● No

Retiring Cam Chain - Q Style 06-523800

Where Used

COURION Q Series Retiring Cam Power Unit

**Features and Notes** 

#41 Chain - 96" long

Include: (1) CAM Chain Hardware Kit (Part #: 94-000040).



Handed O Yes 

No

06-525000 **Retiring Cam Power Unit Cover** 

Where Used

COURION Q Series Retiring Cam Power Unit

**Features and Notes** 

Include: (5) #10-32 x 1/2" PHTMS



#### 90-021700 6-Tooth sprocket with set screws

# Where Used

COURION P Series Retiring Cam Power Unit

### **Features and Notes**

Available in stainless

Include: 5/16"-18 x 1/4" Set Screw



Handed O Yes ● No

#### **Retiring Cam Air Check** 90-103000

# Where Used

COURION P Series Retiring Cam Power Unit

### **Features and Notes**

Freight Door Retiring Cam Include: (1) 1/8" x 1" Cotter Pin, (1) 1/2" SAE Flat Washer, (1) 5/8" External Snap Ring (90-970300), and (1) 3/8" External Snap Ring (90-869200)

Dumbwaiter Retiring Cam Include: (1) 1/8" x 1" Cotter Pin, (3) 1/2" Flat Washers, (1) 3/16" x 3/4" Split Roll Pin, (3) 3/8" Wrot Washers, and (1) 3/32" x 3/4" Cotter Pin.



#### 90-169203 **Master Link**

# Where Used

COURION Retiring Cam Chain Assemblies (Part #: 06-189800 and 06-189801) COURION Dumbwaiter Retiring Cam Chain Assemblies (Part #: 06-400401)

# **Features and Notes**

Available in stainless.

#35 M-1 Link



#### 90-852100 Motor - 16 oz

# Where Used

COURION Q and P Series Retiring Cam Power Unit

# **Features and Notes**

600 RPM, 16 oz, 115v, 2.5 amps

Include: (5) 5/16"-18 x 1" Carriage Bolts, (5) 5/16" Flat Washers, (5) 5/16" Split Lock Washers, and (5) 5/16"-18 Hex Nuts.



(314) 533-5700 - (800) 533-5760 - sales@couriondoors.com - www.couriondoors.com

90-852400 Motor - 16 oz

Where Used

COURION Q and P Series Retiring Cam Power Unit

**Features and Notes** 

600 RPM, 16 oz. 220v .8 amps, 3-Phase.

Include: (5) 5/16"-18 x 1" Carriage Bolts, (5) 5/16" Flat Washers, (5) 5/16" Split Lock Washers, and (5) 5/16"-18 Hex Nuts.



90-852500 Motor - 16 oz (Explosion Resistant)

Where Used

COURION Q and P Series Retiring Cam Power Unit

**Features and Notes** 

600 RPM, 16 oz. 220V - Explosion Resistant (Class I, Div 1 & 2, Group D)(Class II, Div 1 & 2, Group F & G), 3-Phase

Include: (5) 5/16"-18 x 1" Carriage Bolts, (5) 5/16" Flat Washers, (5) 5/16" Split Lock Washers, and (5) 5/16"-18 Hex Nuts.



Handed O Yes ● No

90-871080 V Belt

Where Used

COURION Q Series Retiring Cam Power Unit

**Features and Notes** 



90-871175 **Sheave** 

Where Used

COURION Q Series Retiring Cam Power Unit

**Features and Notes** 

1-3/4 od with 5/8" bore



90-958600 Motor - 120z

### Where Used

COURION Retiring Cam with Manual Freight Doors and COURION Dumbwaiter Retiring Cams

# **Features and Notes**

600 RPM, 12 oz. 220v 0.8 amps, 3-Phase Freight Door Retiring Cam Includes: (5) 5/16"-18 x 1" Carriage Bolts, (5) 5/16" Flat Washers, (5) 5/16" Split Lock Washers, and (5) 5/16"-18 Hex Nuts. Dumbwaiter Retiring Cam Includes (5) 1/4-20 x 3/4" Carriage Bolts, (5) 1/4" Flat Washers, (5) 1/4" Split Lock Washers, and (5) 1/4-20 Hex Nuts.



Handed O Yes 

No

# **Retiring Cam Power Unit Hardware** 94-000010 Kit

# Where Used

COURION P Series Retiring Cam Power Unit

### **Features and Notes**

Includes T-Botl for Retiring Cam Mount

# RETIRING CAM POWER UNIT

- (3) 3/8-16 x1" Carriage Bolt (CB) (3) 3/8 Split Lock Washer (LW)
- (3) 3/8 Flat Washer (FW) (3) 3/8-16 Hex Nut (2) Retiring Cam T-Bolt

COURION 1-800-533-5760 OR 1-314-533-5700

#### **Retiring Cam Chain Hardware Kit** 94-000040

# Where Used

COURION Q and P Series Retiring Cam Power Unit

# **Features and Notes**

Includes necessary mounting hardware and chain links

# COMPOUND CHAIN & RETIRING CAM HARDWARE KIT Courion Part #: 94-000040

- (1) Chain bolt (90-000506) (2) 3/8-16 hex nut (2) 3/8 FW washer (1) 3/32 x ¾ cotter pin (1) #41RC straight connection link

COURION 1-800-533-5760 OR 1-314-533-5700

# **Q Retiring Cam Power Unit** 94-000715Q Hardware Kit

# Where Used

COURION Q Series Retiring Cam Power Units on Q Series Car Gate.

# **Features and Notes**

# CAM POWER UNIT HARDWARE KIT Courion Part #: 94-000715Q

- (5) 3/8-16 x 1-1/4 Hex Head Cap Screw (HHCS) (5) 3/8 Spring Lock Washer (2) 3/8 Flat Washer (5) 3/8-16 Hex nuts (1) Brace (#06-522000) (1) Drawing QG 2110

COURION 1-800-533-5760 OR 314-533-5700

# 94-000716Q **Q Retiring Cam Power Unit Retrofit** Hardware Kit - Single Section P Style Gate

# Where Used

When adding a COURION Q Series Retiring Cam Power Units to a COURION P Series Single Section Car Gate.

**Features and Notes** 

# CAM POWER UNIT RETROFIT HARDWARE KIT Single Section Gate Courion Part #: 94-000716Q

(2) 3/8-16 x 1-1/4 Hax Head Cap Screw (HHCS) - (2) 3/8 Spring Lock Washer - (5) 3/8 Flat Washer - (2) 3/8-16 Hex nuis - (1) CPU Adaptor Plate (#06-527000) - (1) CPU Stabalizet (#06-527500) - (1) Drawing PG2111 - (1) Drawing PG2112

COURION 1-800-533-5760 OR 314-533-5700

Handed O Yes ● No

# **Q Retiring Cam Power Unit Retrofit** 94-000717Q Hardware Kit - 2-Section P Style Gate

# Where Used

When adding a COURION Q Series Retiring Cam Power Units to a COURION P Series 2-Section Car Gate.

**Features and Notes** 

# CAM POWER UNIT RETROFIT HARDWARE KIT 2-Section Gate Courtion Part #: 94-000717Q (2) 3/8-16 x 1-1/4 Hex Head Cap Screw (2) 3/8 Spring Lock Washer (3) 3/8 Flat Washer (2) 3/8-16 Hex nuts (1) CPU Adaptor Plate (#06-527000) (1) CPU Stabilizer (#06-527600) (1) Drawing PG2113 and (1) Drawing PG2114 COURION 1-800-533-5760 OR 314-533-5700

Handed O Yes ● No



06-298001

# **Retiring Cam Assembly**


# Where Used

COURION Q and P Series Retiring Cam

# **Sub Assemblies**

(For additional details - see pages that follow)

Item #	`	Part Description
1	06-212000	Retiring Cam Face
2	06-222300	Retiring Cam Arm
3	09-102201	Rubber Bumper
4	94-000010	Retiring Cam Power Unit Hardware Kit
5	94-000040	Retiring Cam Chain Hardware Kit



Handed

● Yes ○ No

If part is handed, you must specify Right or Left Hand.

# **Features and Notes**

Includes Retiring Cam Hardware Kits #94-000010 and 94-000040

# CAM

#### 06-205000 **Fixed Cam**

# Where Used

COURION Q Series Manual Freight Doors

# **Features and Notes**

Includes mounting hardware kit 94-000708Q.



#### **Retiring Cam Face** 06-212000

# Where Used

COURION "Q" and "P" Series Retiring Cam

### **Features and Notes**

Need to include (3) 1/2"-13 x 1" Shoulder Bolts, (7) 1/2 x 1/14" OD Nylon Flat Washers, and (3) 1/2"-13 Hex Lock Nuts.



Handed O Yes 

No

#### **Retiring Cam Arm** 06-222300

# Where Used

COURION "Q" and "P" Series Retiring Cam

# **Features and Notes**

Need to include (3) 1/2" x 1" Shoulder Bolts, (3) 1/2"-13 x 1-1/2" Shoulder Bolts, (13) 1/2 x 1/14" OD Nylon Flat Washers, and (5) 1/2"-13 Hex Lock Nuts.



# Handed O Yes No

#### 08-900700 **Stationary Cam Assembly**

# Where Used

COURION Manual Freight Doors with HG Interlocks

# **Features and Notes**



Handed O Yes 

No

# CAM

#### 09-102201 **Rubber Bumper**

Where Used

COURION "P" Series Retiring Cam

**Features and Notes** 



Handed O Yes ● No

**Chain Bolt** 90-000501

Where Used **COURION Retiring Cam** 

**Features and Notes** 



Handed O Yes ● No

**Retiring Cam Bolt** 90-000506

Where Used

COURION "P" Series Retiring Cam

**Features and Notes** 

COURION "P" Series Retiring Cam



Handed O Yes 

No

**Fixed Cam Hardware Kit** 94-000708Q

Where Used

COURION "Q" Series Fixed Cam

**Features and Notes** 

FIXED CAM HARDWARE KIT Courion Part #: 94-000708Q

(2) 3/8 Flat washer (2) 3/8 Spring Lock washer (2) 3/8-16 Hex nuts (2) 3/8 "T" bolts (#21-708100)

COURION 1-800-533-5760 OR 314-533-5700

