#### ONE COMPANY So Many Options



Freight Door Systems



Freight Car Enclosures





Material Handling Systems



Service Parts



Service Parts







# FREIGHT DOOR EQUIPMENT

#### DOOR PANELS - DOOR GUIDES - DOOR CHAINS - DOOR SHOES



### **Table of Contents**



### **Freight Door Equipment**

#### **Freight Door Equipment Layouts**

Next Generation	3
Q Series	4
P Series	
HG Series	6
D Series	
Slide Up Doors	8

#### **Freight Door Panels**

Door Panels	9
Sill Stops	
Safety Meeting Rail	11
Vision Panels .	14
Web Straps	15
Counterweights	
Center Latches	17
Hook Latches	
Latch Bar Assemblies	

#### **Freight Door Guide Rails**

Door Guide Rails
------------------

#### **Freight Door Guide Shoes**

Door Guide Shoes	
Freight Door Chains and Chain Rods	

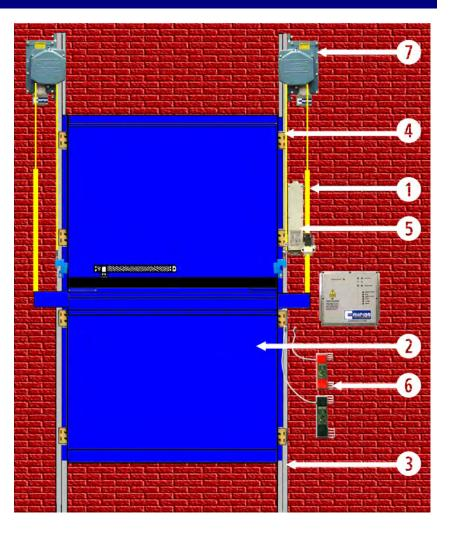
### 



### Freight Doors - Next Generation

#### **Parts Manual Sections**

- 1 Chains and Chain Rods
- 2 Door Panels
- 3 Guide Rails
- 4 Guide Shoes
- 5 Interlocks and Lock & Contacts
- 6 Door Limit Switches
- 7 Operators and Sheaves



#### **General Description**

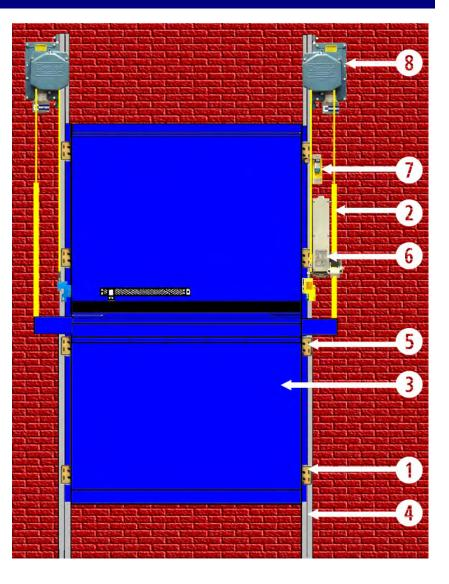
COURION Power Operated Freight Doors with Q Series Interlocks and iLEARN Control System



## **Freight Doors - Q Style**

#### **Parts Manual Sections**

- 1 Auto Sta-Set Switches
- 2 Chains and Chain Rods
- 3 Door Panels
- 4 Guide Rails
- 5 Guide Shoes
- 6 Interlocks and Lock & Contacts
- 7 Door Limit Switches
- 8 Operators and Sheaves



#### **General Description**

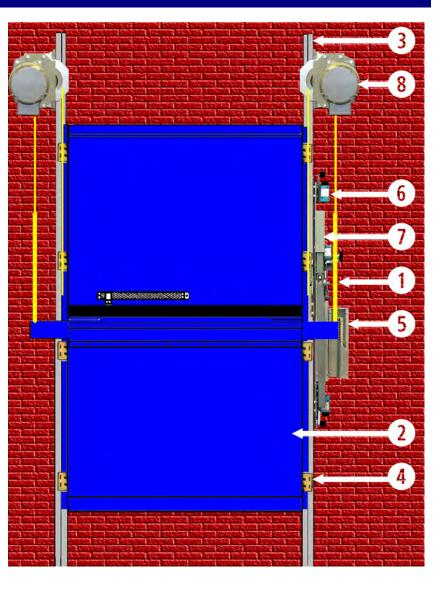
COURION Power Operated Freight Doors with Q Series Interlocks and Limit Switch



## **Freight Doors - P Style**

#### **Parts Manual Sections**

- 1 Chains and Chain Rods
- 2 Door Panels
- 3 Guide Rails
- 4 Guide Shoes
- 5 Interlocks and Lock & Contacts
- 6 Door Limit Switches
- 7 Lock Bars and Auto Latches
- 8 Operators and Sheaves



#### **General Description**

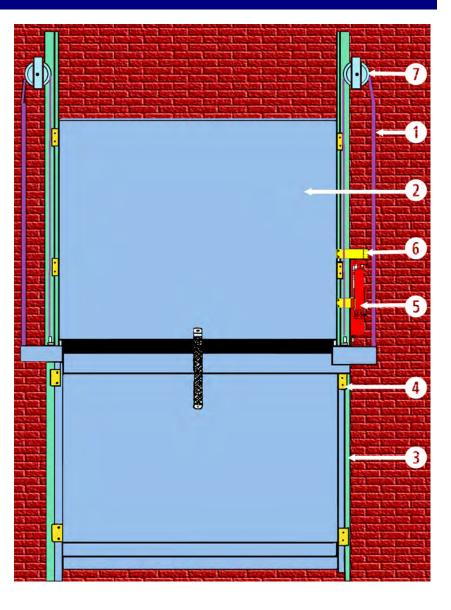
COURION Power Operated Freight Doors with "P" Series Interlocks with Lock Bars



## **Freight Doors - HG Style**

#### **Parts Manual Sections**

- 1 Chains and Chain Rods
- 2 Door Panels
- 3 Guide Rails
- 4 Guide Shoes
- 5 Interlocks and Lock & Contacts
- 6 Lock-Out Rods and Switch Cams
- 7 Operators and Sheaves



#### **General Description**

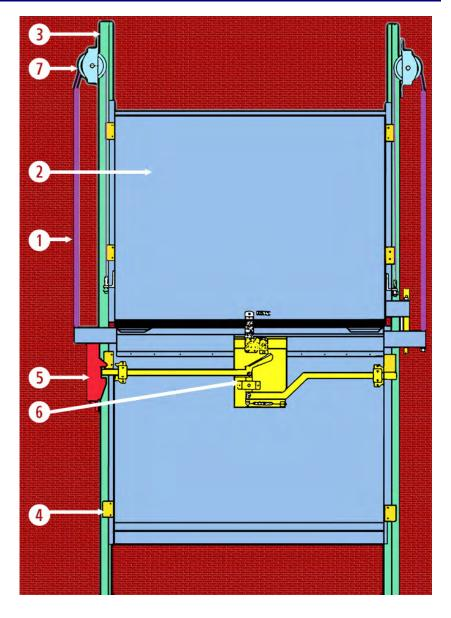
COURION Manually Operated Freight Doors with HG Interlocks, and Lock-Out Rods and Switch Cams



## **Freight Doors - D Style**

#### **Parts Manual Sections**

- 1 Chains and Chain Rods
- 2 Door Panels
- 3 Guide Rails
- 4 Guide Shoes
- 5 Interlocks and Lock & Contacts
- 6 Latch Bars
- 7 Operators and Sheaves



#### **General Description**

COURION Manually Operated Freight Doors with "D" Series Interlocks with Latch Bars



## **Freight Doors - Slide-Ups**

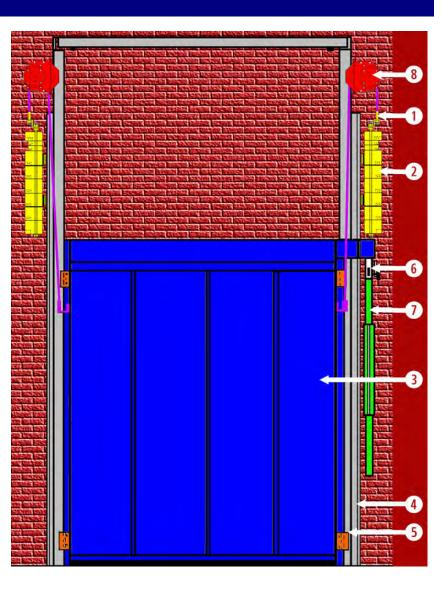
#### **Parts Manual Sections**

- 1 Chains and Chain Rods
- 2 Counter Weights
- 3 Door Panels
- 4 Guide Rails
- 5 Guide Shoes
- 6 Interlocks and Lock & Contacts
- 7 Lock Bars and Auto Latches
- 8 Operators and Sheaves

#### **General Description**

COURION Power or Manually Operated Slide-Up Freight Doors.

2-Section and Single Section available.





### **Door Equipment**

### **DoorPanels**

### **Door Panels**

#### Where Used

#### Damaged Hoistway Door Panel? Call Courion today!

All you need is the JOB NUMBER, JOB NAME, or JOB LOCATION, along with the Elevator Number and Landing Number to process your order.

#### **Sub Assemblies**

(For additional details - see pages that follow)

- Item # Part # Part Description
  - 1 SillStops Sill Stops
  - 2 SMR-XXX Safety Meeting Rail Assembly
  - 3 VisionPanel Vision Panels
  - 4 Webstrap Web Straps



Handed If part is handed, you must O Yes 
No specify Right or Left Hand.

#### **Features and Notes**

Available Hoistway Door Panels for Courion, Security Fire Door, Harris Preble, and Guilbert Freight Elevator Door Systems.

Available Door Construction: Standard Steel Plate, Steel Plate Insulated, and Metal Clad Doors.

Available Door Panel Finishes: Factory Prime, Air Dry Enamel (color required), Powder Coat (color required), All stainless construction, stainless roomside facia, and sound deadening on the shaft side.

Courion Hoistway Door Panels are manufactured in accordance with Courion's UL procedures.

#### **Sill Stops**

#### 3-ply Rough Top Black Belting

Where Used **COURION Sill Stop Pads** 

09-722004

**Features and Notes** 2" x 6"

09-722204 Where Used **COURION Sill Stop Pads** 

**Features and Notes** 2" x 5"

09-737804 Where Used COURION Sill Stop Pads

**Features and Notes** 2" x 5"

3-ply Rough Top Black Belting 3-ply Rough Top Black Belting


Handed O Yes 

No

Handed O Yes 

No







### **Door Equipment**

### Safety Meeting Rail Assembly

#### Where Used

COURION Freight Doors.

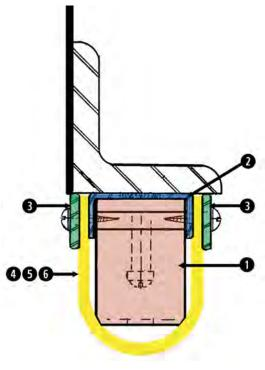
The length of the Door Safety Meeting Rail Assembly depends upon the length of your door panel. To insure that you receive the correct replacement part, please call COURION with your JOB NUMBER, JOB NAME, or JOB LOCATION prior to ordering.

**SMR-XXX** 

#### **Sub Assemblies**

(For additional details - see pages that follow)

- Item # Part # Part Description
  - 1 09-102201 Rubber Bumper
  - 2 15-101000 Safety Meeting Rail Channel
  - 3 15-101100 Safety Meeting Rail Mounting Strip
  - 4 20-005001 Novatex 5"
  - 5 20-005011 Novatex 6"
  - 6 90-855400 Novatex 6" to 11"



Handed If part is handed, you must O Yes 
No specify Right or Left Hand.

#### **Features and Notes**

#### **Safety Meeting Rail**

#### Bumper and Clip

Where Used COURION Freight Doors.

09-800500

The length of the Door Safety Meeting Rail Assembly depends upon the length of your door panel. To insure that you receive the correct replacement part, please call COURION with your JOB NUMBER, JOB NAME, or JOB LOCATION prior to ordering.

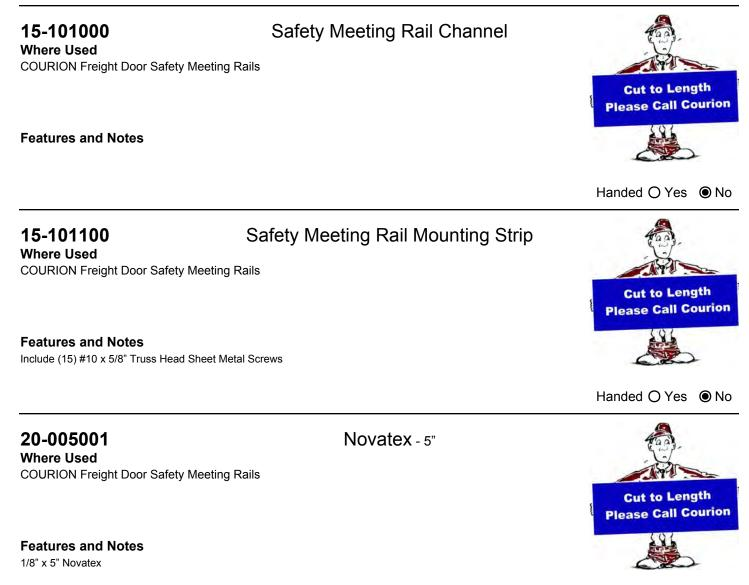
#### Features and Notes

Handed O Yes 

No

Handed O Yes 

No



Include (15) #10 x 5/8" Truss Head Sheet Metal Screws

(314) 533-5700 - (800) 533-5760 - sales@couriondoors.com - www.couriondoors.com

Novatex - 6" to 11"

**Safety Meeting Rail** 

Novatex - 6"

### Include (15) #10 x 5/8" Truss Head Sheet Metal Screws

#### 90-855400

1/8" x 6"

**Features and Notes** 

Where Used **COURION Freight Door Safety Meeting Rails** 

**Features and Notes** 1/8" x 6" (+)

Include (15) #10 x 5/8" Truss Head Sheet Metal Screws

20-005011 Where Used **COURION Freight Door Safety Meeting Rails** 

**Cut to Length Please Call Courion** 







#### **Vision Panels**

#### Vision Panel Frame - with Grid

**Rubber Channel** 

09-601105 Where Used **COURION Freight Door Panels** 

#### **Features and Notes**


Available in Stainless (Part #: 09-601105S)

Include (6) Rubber Channels (#09-601502). (6) 1/4" Flat Washers, and (6) 1/4-20 Tamperproof Nuts.

#### 09-601502 Where Used **COURION Freight Door Panels**

**Features and Notes** Six (6) Rubber Channel pieces required for each Vision Panel

90-844500 Vision Panel Glass Where Used **Features and Notes** Measures: 1/4" x 4-3/4" x 10-3/4"





Handed O Yes 

No



		Handed O Yes ONO
<b>09-800356</b> Where Used COURION Freight Doors and Car Gates	Web Strap (56" Long)	
Features and Notes		
-		Handed <b>O</b> Yes <b>O</b> No
<b>09-800374</b> Where Used COURION Freight Doors and Car Gates	Web Strap (74" Long)	
Features and Notes		
		Handed 🔿 Yes 🔘 No
<b>09-801100</b> Where Used COURION Freight Doors and Car Gates	Lift Up Plate	
Features and Notes		

**09-800332** Where Used COURION Freight Doors and Car Gates

Features and Notes

32"

(314) 533-5700 - (800) 533-5760 - sales@couriondoors.com - www.couriondoors.com

Handed O Yes O No



#### Web Straps

#### Web Strap (32" Long)

#### Counterweights

Weight - 16.6 lbs.

90-847602 Where Used COURION Slide-Up Freight Doors

Features and Notes 4-1/4" x 3-1/4" x 3" lead weight

#### 90-939100 Where Used

Where Used COURION Slide-Up Freight Doors

Features and Notes 3-1/4" 3-1/4" cast slot weight #W4

90-939300 Where Used COURION Slide-Up Freight Doors

Features and Notes 4-12" x 3-1/4" x 3" cast weight (Marked W5-1)

90-940500 Where Used

**Features and Notes** 2" x 4" round cast weight

Weight - 10.74 lbs.

Weight - 1.25lbs

Weight





Handed O Yes 

No





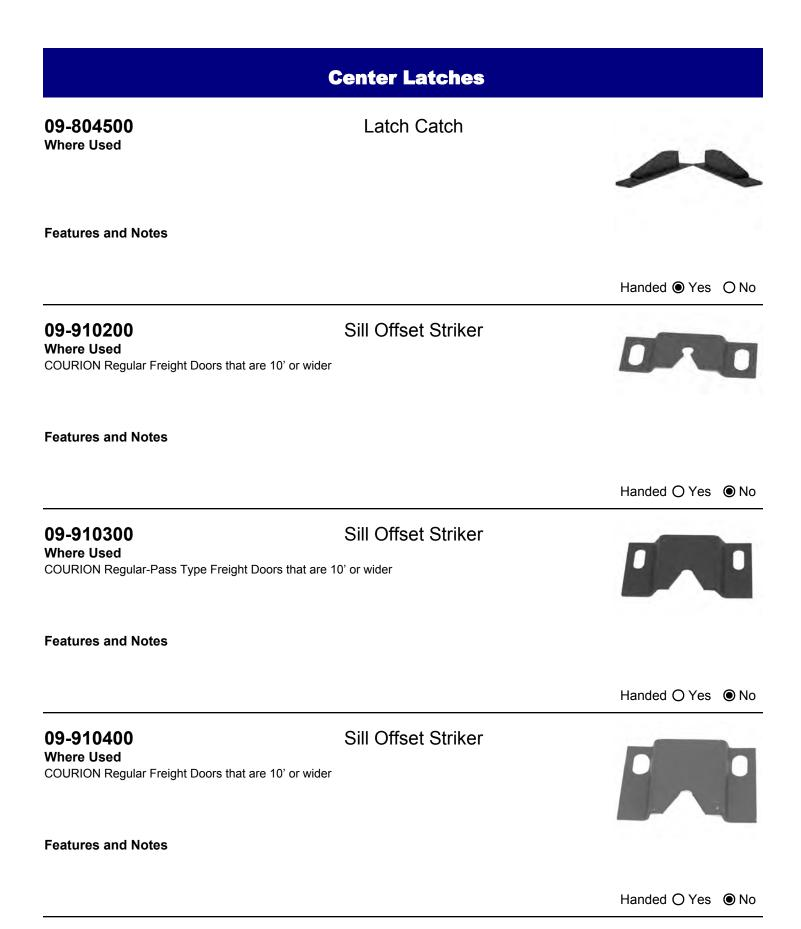


Handed O Yes 

No

Handed O Yes 

No



(314) 533-5700 - (800) 533-5760 - sales@couriondoors.com - www.couriondoors.com

#### **Center Latches**

#### Striker Assembly Hook

09-910700 Stri Where Used COURION Pass Type Freight Doors that are 10' or wider

#### **Features and Notes**

Pass-type doors



#### **Hook Latches**

#### Spring Catch Hardware Kit

#### 94-000146 Where Used

**COURION Manual HG Style Freight Doors** 

#### **Features and Notes**

Includes (2) Spring Catch Latches (#09-201001), (6) Spring Catch Latch Shims (#09-201100), (4) 1/4-20 x 1" Hex Head Cap Screws, (4) 1/4-20 Hex Nuts, (4) 1/4 Flat Washers, and (4) 1/4 Spring Lock Washers.

### 94-000180Q

Where Used COURION "Q" Style Freight Doors

#### Features and Notes

94-000320

Door Panel Closure Angle Hardware Kit

Q Door Close Keeper Hardware Kit

Where Used COURION 2-Section Slide-Up Freight Doors

Features and Notes

Handed O Yes 

No

Door Panel Closure Angle Hardware Kit 94-000320 (1 Kit per Pair of Closure Angles)

COURION (800) 533-5760 or (314) 533-5700

(36) ¼-20 x ¾" Truss Head Machine Screws (36) ¼ Split Lock Washers

Handed O Yes 

No







### **Door Panels**


### 09-199900

### Latch Assembly



COURION D Style Door Panels with Latch Bars

Also Available: Latch Assembly with 9 x 13-5/" Latch Plate (#09 -199800)



#### **Sub Assemblies**

(For additional details - see pages that follow)

- Item #Part #Part Description109-100200Stop Pin209-101500Latch Assembly Washer309-102100Latch Spring409-103500Latch Handle Hoistway
  - 5 90-000500 Dead End Eye Bolt

Handed O Yes 
No

If part is handed, you must specify Right or Left Hand.

#### **Features and Notes**

21

**Latch Bars** 

#### Latch Handle Pin

#### 09-100100 Where Used COURION D Style Door Panels with Latch Bars

**Features and Notes** 

09-100200 Where Used COURION D Style Door Panels with Latch Bars

**Features and Notes** 

09-100300 Where Used

COURION D Style Door Panels with Latch Bars

**Features and Notes** 

09-100800 Where Used COURION D Style Door Panels with Latch Bars

**Features and Notes** 







Handed O Yes 

No

Handed O Yes 

No



Thru Handle Plate

**Back Plate** 

Stop Pin

#### **Latch Bars**

#### Latch Assembly Washer

Latch Spring

Latch Spring

Latch Spring

#### **09-101500** Where Used COURION D Style Door Panels with Latch Bars

#### **Features and Notes**

**09-102100** Where Used COURION D Style Door Panels with Latch Bars

Features and Notes (3-5/8" x 11/16" diameter)

**09-102101** Where Used COURION D Style Door Panels with Latch Bars

Features and Notes (2-3/8" x 9/16" diameter)

**09-102102** Where Used COURION D Style Door Panels with Latch Bars

Features and Notes STAINLESS (3-5/8" x 9/16" diameter)







Handed O Yes 

No

Handed O Yes 

No



23

09-102700 Thru Handle Coupling - 1-3/16" Where Used COURION D Style Door Panels with Latch Bars

**Features and Notes** 

09-102701 Where Used COURION D Style Door Panels with Latch Bars

**Features and Notes** 

09-102703 Where Used COURION D Style Door Panels with Latch Bars

Features and Notes

09-102704 Where Used COURION D Style Door Panels with Latch Bars

**Features and Notes** 

Thru Handle Coupling - 3/8"

Thru Handle Coupling - 9/16"

**Latch Bars** 

Thru Handle Coupling - 3/4"

Handed O Yes 

No



Handed O Yes 

No



Handed O Yes 

No





#### **Latch Bars**

#### Thru Handle Coupling - 7/8"

09-102705 Where Used COURION D Style Door Panels with Latch Bars

**Features and Notes** 

09-102800 Thru Handle Coupling - 1-11/16" Where Used COURION D Style Door Panels with Latch Bars

Features and Notes

#### Where Used COURION D Style Door Panels with Latch Bars

09-103500

**Features and Notes** Include (2) 3/8" Wrot Washers, (2) 1/8 x 3/4 Cotter Pins, (1) 5/16 Wrot Washer, (1) 3/32 x 5/8 Cotter Pin, and (1) Washer (#09-101500)

Latch Handle - Room side 09-103641 Where Used COURION D Style Door Panels with Latch Bars

**Features and Notes** 

Handed O Yes 

No



Handed O Yes 

No



Handed O Yes 

No



Handed O Yes 

No



Latch Handle - Hoistway

#### **Latch Bars**

#### **Channel Spacer**

09-103900 Where Used COURION D Style Door Panels with Latch Bars

**Features and Notes** 

09-138100 Where Used COURION D Style Door Panels with Latch Bars

**Features and Notes** 

09-138101 Where Used COURION D Style Door Panels with Latch Bars

**Features and Notes** 

Handed O Yes 

No






Handed O Yes 

No





Handed O Yes 

No

Latch Bar Guide

Latch Bar Guide Plate



## **Guide Rails**



#### **General Description**

### Bent Door Guide Rail? Call Courion Today!

The type and length of your Guide Rails are job specific. Please call Courion with your JOB NUMBER, JOB NAME or JOB LOCATION to order Guide Rails.

Guide Rail Types: Regular and Pass-Type

#### **Parts Manual Sections**

- 1 Guide Lugs
- 2 Guide Stops

#### 27

#### **Guide Rails**

#### Adjustable Guide Stop

Adjustable Guide Stop

Guide Stop

Where Used **COURION Freight Door Guide Rails** 

Guide Rails are job specific. Please call Courion with your JOB NUMBER, JOB NAME or JOB LOCATION to order Guide Rails.

#### Features and Notes

09-701000

09-462000

Where Used COURION Freight Doors. Guide Rails are job specific. Please call Courion with your JOB NUMBER, JOB NAME or JOB LOCATION to order Guide Rails.

Features and Notes Available in Brass

09-701200 Where Used

COURION Freight Doors.

Guide Rails are job specific. Please call Courion with your JOB NUMBER, JOB NAME or JOB LOCATION to order Guide Rails.

Features and Notes



Handed O Yes 


No

09-800904 Where Used COURION Freight Doors.

Guide Rails are job specific. Please call Courion with your JOB NUMBER, JOB NAME or JOB LOCATION to order Guide Rails.

#### **Features and Notes**

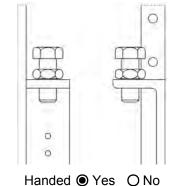
Include Hardware Kit #94-000060.







Handed 
Yes ONo



Guide Lug

#### 09-804100

#### Where Used COURION Freight Doors.

Guide Rails are job specific. Please call Courion with your JOB NUMBER, JOB NAME or JOB LOCATION to order Guide Rails.

#### Features and Notes

#### **Kicker Shim Slot Washer**

Door Guides Hardware Kit

Where Used COURION Freight Doors.

Guide Rails are job specific. Please call Courion with your JOB NUMBER, JOB NAME or JOB LOCATION to order Guide Rails.

Features and Notes

94-000050 Where Used **COURION Freight Door Guide Rails** 

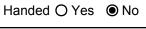
Includes enough self-threading guide bolts, guide shims, and kicker shims for a complete opening.

#### **Features and Notes**









Handed O Yes 

No

Handed O Yes 

No

GUIDE RAIL HARDWARE KIT Courion Part #: 94-000050 (35) 3/8-16 x 1" HHWTCS (35) 3/8 Slot Washer (#09-804100) (5) 3/8 Beveled Slot Washer (#09-804112) (3) 3/8-16 x 1-1/4" HHWTCS COURION 1-800-533-5760 OR 314-533-5700

Handed O Yes 

No

#### **Guide Rails**

#### Slot Washer

**Kicker Shim Slot Washer** 

09-904112

09-804112 Where Used

Features and Notes

### **Guide Rails**

#### Guide Lugs Hardware Kit

#### 94-000060

Where Used

COURION Freight Door Guide Rails.

Guide Rails are job specific. Please call Courion with your JOB NUMBER, JOB NAME or JOB LOCATION to order Guide Rails.

#### **Features and Notes**

GUIDE LUG HARDWARE KIT Courion Part 8: 94-00000 (4) %:-13 X 1-12 HHCS (4) %:FW washer (4) %:FW washer (4) %:FW washer (4) %:FX washer (4) %:-13 Hex.ndt COURION 1-800-533-5760 OR 1-314-533-5700





#### General Description

#### **NEED A NEW PAIR OF SHOES?**

COURION maintains a wide variety of Adjustable Guide Shoes, including the LF96 Guide Shoe with a low-friction bearing, self-lubricating surface.

Call Courion today to order a new set of Shoes. All you need is the JOB NUMBER, JOB NAME, or JOB LOCATION to process the order.

#### **Parts Manual Sections**

- 1 Guide Shoe Assembly-- #292
- 2 Guide Shoe Assembly Pack #292
- 3 Guide Shoe Assembly #295
- 4 Guide Shoe Assembly #296
- 5 Guide Shoe Assembly Pack #296
- 6 Guide Shoe Assembly LF96
- 7 Guide Shoe Assembly Pack LF96

#### Galvanized Shoe Washer

Gray PVC Shoe Washer

Gray PVC Shoe Washer

09-801200 Where Used COURION #292 and #296 Guide Shoes

Features and Notes

09-801300 Where Used COURION #292 and #296 Guide Shoes

**Features and Notes** 

09-801301 Where Used COURION #292 and #296 Guide Shoes

**Features and Notes** 

09-829233 Where Used Guide Shoe Assembly Pack - #292

Generally used on heavy duty COURION Freight Doors and Car Gates.

Includes two (2) Left Hand and 2 Right Hand Guide Shoes per pack.

#### Features and Notes

Available in bronze.

Measures: 1-15/16" x 3-1/16". Hole mounting spacing = 1-9/16". Uses 5/16-24 x 7/8" Hex Head Screws for mounting.

Handed O Yes 

No

Handed O Yes 

No









#### Guide Shoe Assembly - #295

#### 09-829501 Where Used

**COURION Freight Doors** 

Includes one (1) Guide Shoe per pack.

#### Features and Notes

Available in bronze.

#### 09-829601

Guide Shoe Assembly - #296

Where Used COURION Freight Doors and Car Gates that currently have #296 Guide Shoes.

Includes one (1) Guide Shoe per pack.

#### Features and Notes

Available in bronze.

Measures: 2-3/16" x 3-1/16". Hole mounting spacing = 1-9/16". Uses 5/16-24 x 7/8" Hex Head Screws for mounting.

#### 09-829633 Where Used

Guide Shoe Assembly Pack - #296

COURION Freight Doors and Car Gates that currently have #296 Guide Shoes.

Includes two (2) Right Hand and two (2) Left Hand Guide Shoes per pack.

#### Features and Notes

Available in bronze.

Measures: 2-3/16" x 3-1/16". Hole mounting spacing = 1-9/16". Uses 5/16-24 x 7/8" Hex Head Screws for mounting.

#### 09-870000

Guide Shoe Assembly - LF96

Where Used COURION Freight Elevator Doors and Car Gates.

Includes one (1) Guide Shoe per pack.

#### **Features and Notes**

The LF96 Door Shoe can be retrofitted to most hoistway doors and car gates.

The LF96 Guide Shoe is ambidextrous.







Handed O Yes 

No





Handed 
Yes ONo





#### Guide Shoe Assembly Pack - LF96

#### 09-870033 Where Used

COURION Freight Elevator Doors and Car Gates.

Includes four (4) Guide Shoes per pack.

#### **Features and Notes**

The LF96 Door Shoe can be retrofitted to most hoistway doors and car gates.

The LF96 Guide Shoe is ambidextrous.





### **Door Equipment**

### Chains

#### Where Used

The length of your chain depends upon your hoistway opening height. To insure that you receive the correct door chain length, please call Courion before ordering. You will need your COURION JOB NUMBER, JOB NAME, or JOB LOCATION to process your order.

#### **Features and Notes**

Available in carbon steel or stainless.



Handed O Yes 

No

If part is handed, you must specify Right or Left Hand.

Part #	Part Description	Where Used
90-818800	Chain - #6 Cable Leaf	COURION Freight Doors and P Style Car Gates
90-818900	Chain - #6H5 Cable (Obsolete)	Obsolete - Use Chain #90-918800.
90-819200	Chain - AL 442 Cable	COURION Retiring Cams, and Compound Car Gates
90-819500	Chain - #35 Roller	COURION Dumbwaiter Retiring Cams
90-819600	Chain - #40 Roller	COURION Car Gates
90-819700	Chain - #41 Roller	COURION Rotary Sprocket Limit Switch
90-819800	Chain - #50 Roller	HARRIS PREBLE Freight Doors
90-820200	Chain - #8 Sash	COURION Emergency Unlocking Device
90-894800	Chain - #35 Roller - Rustless	COURION Dumbwaiter Doors
combochain	Gate Combination Chain	COURION P Style Car Gates



### **Door Equipment**

### **Chain Links**

Where Used COURION Chains and Chain Rods

#### **Features and Notes**



Handed O Yes 

No

If part is handed, you must specify Right or Left Hand.

Part #	Part Description	Where Used
07-104900	Cable Chain Pin	COURION "P" Style Car Gate Weight Rod
07-105203	Cable Chain Pin	COURION "P" Style Freight Doors and Car Gates
07-105204	Cable Chain Pin	COURION "P" Style Freight Doors and Car Gates
07-105250	Connection Pin	COURION "Q" Style Freight Doors
09-400202	Cable Chain Pin - #6 Chain	COURION Slide-Up Freight Doors
90-820400	Connecting Link - #35 Offset	COURION #35 Chain
90-820500	Connecting Link - #35 Straight	COURION #35 Chain
90-820600	Connecting Link - #40 Offset	COURION #40 Chain
90-820700	Connecting Link - #40 Straight	COURION #40 Chain
90-820800	Connecting Link - #41 Offset	COURION AL-422 Chain and #41 Chain
90-820900	Connecting Link - Straight #41	COURION AL-422 Chain and #41 Chain
90-821000	Connecting Link - #50 Offset	COURION #50 Chain
90-821100	Connecting Link - #50 Straight	COURION #50 Chain
90-894900	Connecting Link - #35 Offset (Stainless)	COURION #35 Stainless Chain

#### **Chains & Chain Rods**

#### Cable Chain Hitch Adapter

Adjustable Chain Bolt Hardware Kit

Where Used COURION Slide-Up Freight Door Chains and Counterweight Hitch

#### **Features and Notes**

Slotted for #6 Chain

09-400611

Where Used

### Features and Notes

**COURION Slide-Up Freight Doors** 

09-400612 Where Used COURION "P" Style Freight Door Chains (#6 Cable Leaf Chain)

Include Two (2) Cable Chain Pin (Part #: 07-105206) with each Chain

**Features and Notes** Available in stainless (Part #: 09-400612S)

Made from 1144 Stress-Proof Steel

Chain Rod Hardware Kit 09-400613 Where Used COURION "P" Series Freight Door Chain Rods and Door Chains

#### **Features and Notes**

Available in stainless (Part #: 09-400613S)



Handed O Yes 

No

Handed O Yes 

No







DOOR CHAIN ROD HARDWARE KIT (#6 Chain) 09-400613

COURION 1-800-533-5760 OR 314-533-5700

(4) 5/8" Hex Nuts (9) 5/8" SAE Washers (#09-800800) (3) 5/32" x 1" Cotter Pins (5) 1/16" x ½" Cotter Pins (2) Chain Pins (#07-105204)



Chain Bolt

09-400302

### **Chains & Chain Rods**

#### 09-430670

Upper Panel Chain Rod & Chain - 69-3/8" Long

#### Where Used

**COURION Q Style Freight Doors** 

Includes two (2) Upper Panel Chain Rods and Chains, and one (1) Chain Rod Hardware Kit #94 -000170Q.

#### Features and Notes

69-3/8" Long #6 chain

Available in Stainless (Part #: 09-430669S)

#### Upper Panel Chain Bolt & Chain - 81" Long

Chain Rod - 48"

Upper Panel Chain Rod

Where Used **COURION P Style Freight Doors** 

Includes two (2) Upper Panel Chain Bolts and Chains, and one (1) Chain Rod Hardware Kit #09000613.

#### Features and Notes

81" Long #6 chain

09-430682

Available in Stainless (Part #: 09-430681S)

#### 09-440611

Where Used COURION "P" Style Freight Doors

09-440611 - 48" Long 09-440641 - 60" Long

Features and Notes Available in stainless (Part #: 09-440611S)

Include Two (2) Cable Chain Pins (Part #: 07-105206) with each Chain

#### **Features and Notes**

09-454500

Where Used

Available in stainless (Part #: 09-454500S)

COURION "Q" Style Freight Door Chains (#6 Cable Leaf Chain)







Handed O Yes 

No

Handed O Yes 

No





37





#### **Chains & Chain Rods** 09-460053 Chain Rod - 53-1/2" Where Used COURION "Q" Style Freight Doors 09-460053 - 53-1/2" Long 09-460065 - 65-1/2" Long 09-460077 - 77-1/2" Long **Features and Notes** Handed O Yes No CHAIN ROD HARDWARE KIT - 94-000170Q 94-000170Q Q Chain Rod Hardware Kit (3) 3/16 x 1 1/8 pin (#07-105250) (3) 1/16 x 1/2 cotter pin (3) 5/8-11 SN nuts (3) 5/8-11 hex nuts (3) 5/8-11 HLN nuts Where Used COURION "Q" Style Freight Door Chain Rods COURION 1-800-533-5760 OR 314-533-5700 **Features and Notes** Handed O Yes No CHAIN ROD ADJ. LOCK HARDWARE KIT - 94-000201Q Q Chain Rod Adjusting Lock Hardware Kit 94-000201Q (2) Chain Rod Adjustment Lock (#09-882200) (5) 5/16-18 x 3/4 Hex Head Cap Screw (HHCS) (5) 5/16 Flat Washers (FW) (5) 5/16 Split Lock Washers (LW) Where Used COURION "Q" Style Freight Doors COURION 1-800-533-5760 OR 314-533-5700 Features and Notes Handed O Yes No



(314) 533-5700 - (800) 533-5760 - sales@couriondoors.com - www.couriondoors.com



